

# Holy Cross College (Autonomous)

Nagercoil-629004

Affiliated to Manonmaniam Sundaranar University, Tirunelveli Nationally Accredited with A+ Grade (CGPA 3.35) by NAAC IV Cycle An ISO 9001: 2015 Certified Institution SSR 2019-2020 to 2023-2024

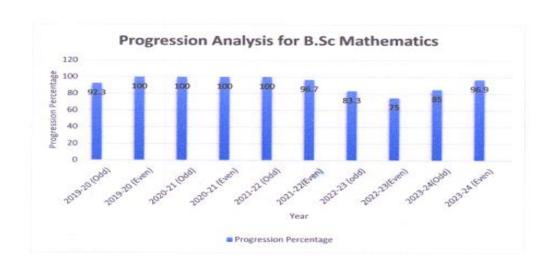
2.2.1. The institution assesses the learning levels of the students and organises special Programmes to cater to differential learning needs of the student

#### Holy Cross College, (Autonomous), Nagercoil

#### Department of Mathematics

Progression Analysis for B. Sc Mathematics

Year	Total no. of students	No. of students for remedial	No. of students passed	Progression Percentage
2019-20 (odd)	135	26	24	92.3
2019-20 (Even)	135	26	26	100
2020-21 (odd)	135	30	30	100
2020-21 (even)	135	30	30	100
2021-22 (odd)	135	31	31	100
2021-22(Even)	135	31	30	96.7
2022-23 (odd)	135	24	20	83.3
2022-23(Even)	136	24	18	75
2023-24(odd)	119	54	45	85
2023-24(odd)	119	33	32	96.9



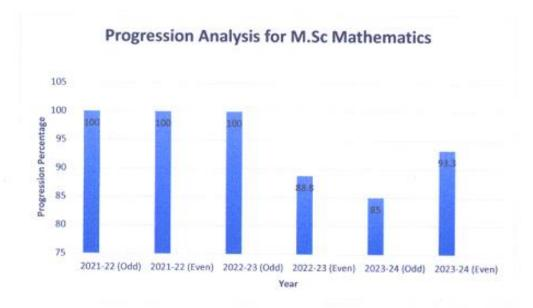
Head
Department of Mathematics
Holy Cross College
NAGERCOH

## Holy Cross College, (Autonomous), Nagercoil

## Department of Mathematics

## Progression Analysis for M.Sc Mathematics

Year	Total no. of students	No. of students for remedial	No. of students passed	Progression Percentage
2021-22 (odd)	50	11	- 11	100
2021-22(Even)	50	11	- 11	100
2022-23 (odd)	49	9	9	100
2022-23(Even)	49	9	8	88.8
2023-24(odd)	50	20	17	85
2023-24(odd)	50	15	14	93.3



Head
Oepartment of Mathematics
Holy Cross College
NAGERCOIL

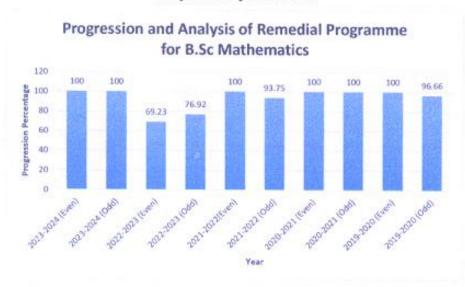
## Holy Cross College (Autonomous), Nagercoil.

## Department of Mathematics (SF)

## Progression and Analysis of Remedial Programme for B.Sc Mathematics

Year	Total No. of Students	No. of Students for Remedial	No. of Students passed	Progression Percentage
2023-2024 (Even)	22	7	7	100
2023-2024 (Odd)	22	14	14	100
2022-2023 (Even)	52	13	9	69.23
2022-2023 (Odd)	52	13	10	76.92
2021-2022(Even)	99	55	55	100
2021-2022 (Odd)	99	48	45	93,75
2020-2021 (Even)	117	50	50	100
2020-2021 (Odd)	117	50	50	100
2019-2020 (Even)	129	30	30	100
2019-2020 (Odd)	129	30	29	96.66

## **Graphical Representation**



Department of Mathematics (S.F.)
Holy Cross Cellege (Autonomous)
Nagercoil - 628 004.

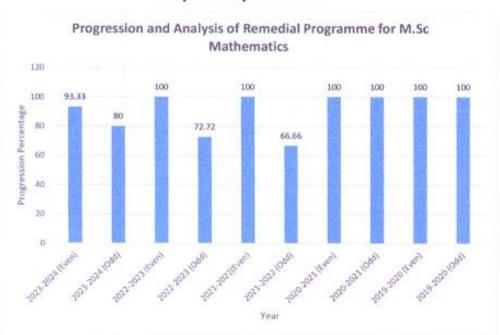
## Holy Cross College (Autonomous), Nagercoil.

## Department of Mathematics (SF)

## Progression and Analysis of Remedial Programme for M.Sc Mathematics

Year	Total No. of Students	No. of Students for Remedial	No. of Students passed	Progression Percentage
2023-2024 (Even)	36	15	14	93.33
2023-2024 (Odd)	36	15	12	80
2022-2023 (Even)	39	11	11	100
2022-2023 (Odd)	39	11	8	72.72
2021-2022(Even)	50	13	13	100
2021-2022 (Odd)	50	9	6	66.66
2020-2021 (Even)	48	15	15	100
2020-2021 (Odd)	48	15	15	100
2019-2020 (Even)	48	23	23	100
2019-2020 (Odd)	48	23	23	100

## **Graphical Representation**



Security

Department of Mathematics (S.F.)

Holy Gross College (Autonomous)

Nagercoil • 629 004.

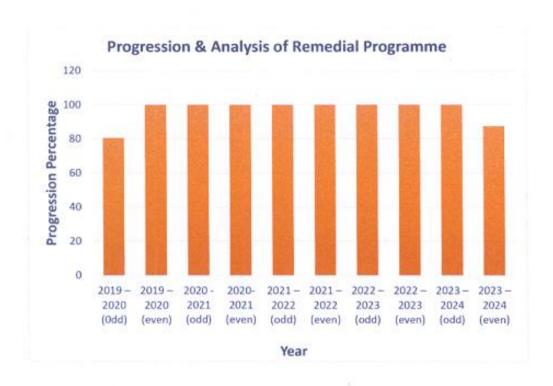
Department of Physics

Progression and Analysis of Remedial Programme for B.Sc Physics

Year	Total number of students	No. of students for remedial	No. of students passed	Progression Percentage
2019 - 2020 (0dd)	138	31	25	80.6
2019 – 2020 (even)	138	40	40	100
2020- 2021 (odd)	131	25	25	100
2020 – 2021 (even)	131	25	25	100
2021 - 2022 (odd)	131	48	48	100
2021 – 2022 (even)	131	28	28	100
2022 - 2023 (odd)	109	30	30	100
2022 – 2023 (even)	109	24	24	100
2023 - 2024 (odd)	97	13	13	100
2023 - 2024 (even)	97	16	14	87.5

Dr. C. NIRMALA LOUIS, M.Sc., Ph.D., PGBCA.
Head & Assistant Professor,
PG & Research Department of Physics,
Holy Cross College (Autonomous),
Nagercoll, Kanyakumari District,

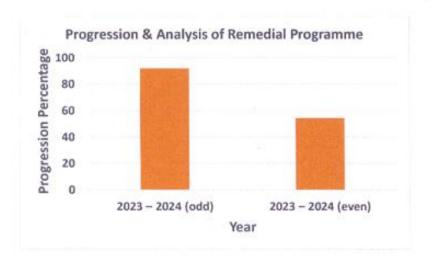
Tamii Nadu. PiN: 625 604.



Dr. C. NIRMALA LOUIS, Misc.Phio. PGDCA.
Head & Associate Professor.
P. G. & Research Department of Physics,
Hely Cross College (Autonomeus).
Nagercoil, Kanyakumari District.
Tamit Nadu, Pin. 629-004.

## Progression and Analysis of Remedial Programme for M.Sc Physics

Year	Total number of students	No. of students for remedial	No. of students passed	Progression Percentage
2023 - 2024 (odd)	58	13	12	92
2023 - 2024 (even)	58	11	6	54.5



Dt. C. NIRMALA LOUIS, MSc.Ph.D. PGDCA: Head & Associate Professor, P. G. & Research Department of Physics, Holy Cross College (Autonomeus) Nagercoil, Kanyakumari District, Tamil Nadu, Pin: 625 004.

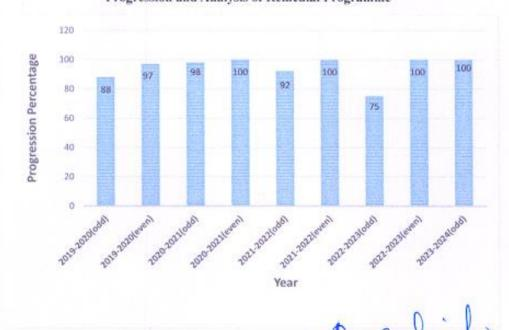
## Holy Cross College (Autonomous), Nagercoil

## Department of Chemistry

## Progression and Analysis Programme for B. Sc Chemistry

Year	Total No. of Students	No. of Students for Remedial	No. of students passed	Progression Percentage
2019-2020(odd)	134	32	28	88
2019-2020(even)	134	32	31	97
2020-2021(odd)	128	49	48	98
2020-2021(even)	128	49	49	100
2021-2022(odd)	125	36	33	92
2021-2022(even)	125	36	36	100
2022-2023(odd)	110	32	24	75
2022-2023(even)	110	32	32	100
2023-2024(odd)	109	31	31	100

Progression and Analysis of Remedial Programme



DEPARTMENT OF CHEMISTRY
HOLY CROSS COLLEGE (Autonomous)
MAIERCOIL - 619004

# Holy Cross College [Autonomous], Nagercoil Department of Botany

## Progression Analysis for B. Sc Botany

Year	Semester	Total no. of Students	No. of Students for Remedial	No. of Students Passed	Progression Percentage
2019 - 2020	ODD	111	71	58	81.69
2019 - 2020	EVEN	111	34	34	100
2021 - 2022	ODD	93	63	63	100
2021 - 2022	EVEN	82	42	35	83.33
2022 - 2023	ODD	62	27	26	96.29
2022 - 2023	EVEN	62	28	25	89.28
2023 - 2024	ODD	48	20	19	95
2023 - 2024	EVEN	47	22	20	90.9



## Department of Zoology

## Remedial Progression

The students were given remedial based on the following:

- 1. Students who find it difficult to understand the zoological terms.
- 2. Marks secured below first class

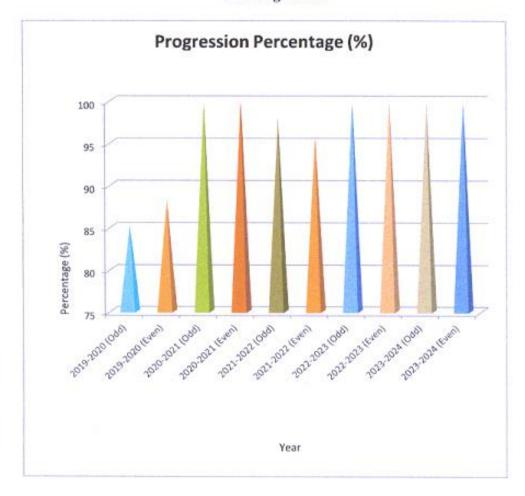
## **UG Programme**

Year	Total No. of students	No. of students undergone Remedial	Progression of students (No.)	Progression percentage (%)
2019-2020 (Odd)	123	34	29	85.29
2019-2020 (Even)	123	34	30	88.23
2020-2021 (Odd)	128	52	52	100
2020-2021 (Even)	128	52	52	100
2021-2022 (Odd)	117	47	46	97.87
2021-2022 (Even)	117	47	45	95.74
2022-2023 (Odd)	104	41	41	100
2022-2023 (Even)	104	41	41	100
2023-2024 (Odd)	92	48	48	100
2023-2024 (Even)	92	48	48	100

A. 8 1

Dr. A. SHYLA SUGANTHI, N.Sc., Ph.D., HOD, Department of Zoology Holy Cross College (Autonomous) Nagercoll-629 004

## Department of Zoology – Remedial Progression UG Programme



Dr.A. SHYLA SUGANTHI, M.Sc. (N.)
HOD, Department of Zeclos,
Holy Cross College (Autonomos)
Nagercoll-629 104

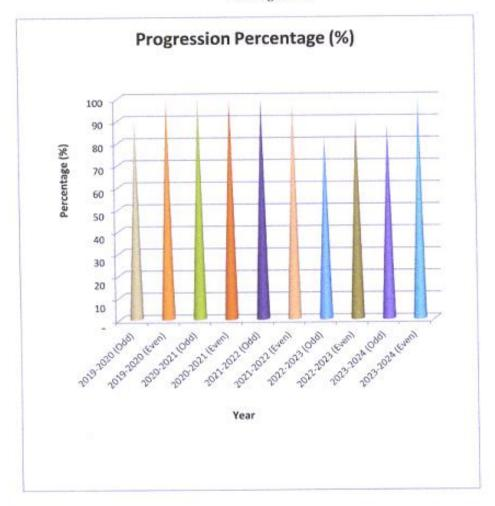
## Department of Zoology - Remedial Progression

## PG Programme

Year	Total No. of students	No. of students undergone Remedial	Progression of students (No.)	Progression percentage (%)
2019-2020 (Odd)	32	11	10	90.9
2019-2020 (Even)	32	11	11	100
2020-2021 (Odd)	46	13	13	100
2020-2021 (Even)	46	13	13	100
2021-2022 (Odd)	50	15	15	100
2021-2022 (Even)	50	15	15	100
2022-2023 (Odd)	45	12	10	83.33
2022-2023 (Even)	45	12	11	91.66
2023-2024 (Odd)	44	17	15	88.23
2023-2024 (Even)	44	17	17	100

Dr.A. SHYLA SUGANTHI, N.Sc., Ph.D., HOD, Department of Zoology Holy Cross College (Autonomous) Nagercoll-629 004

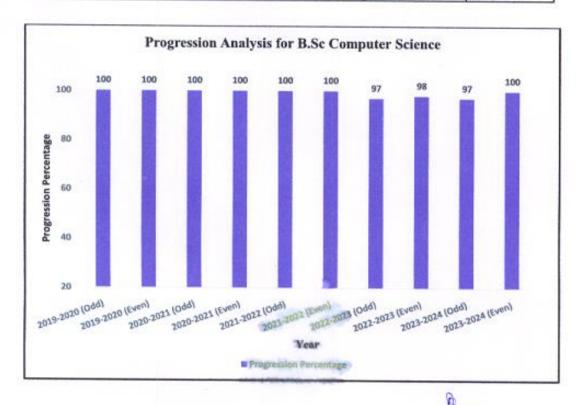
Department of Zoology - Remedial Progression PG Programme



Dr. A. SHYLA SUGANTHI, M.Sc. Ph.D. HOD, Repartment of Zeology Holy Cross Cellege (Autonomous) Nagercell-629 004

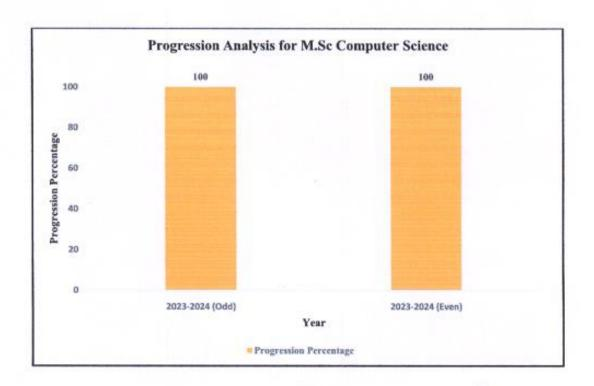
# Holy Cross College (Autonomous), Nagercoil Department of Computer Science Progression Analysis for B.Sc. Computer Science

Year	Total No. of Students	No. of Students for Remedial	No. of Students Passed	Progression Percentage
2019-2020 (Odd)	139	47	47	100
2019-2020 (Even)	139	47	47	100
2020-2021 (Odd)	140	31	31	100
2020-2021 (Even)	140	31	31	100
2021-2022 (Odd)	136	39	39	100
2021-2022 (Even)	136	39	39	100
2022-2023 (Odd)	137	60	58	97
2022-2023 (Even)	137	60	59	98
2023-2024 (Odd)	136	66	64	97
2023-2024 (Even)	136	66	66	100



# Holy Cross College (Autonomous), Nagercoil Department of Computer Science Progression Analysis for M.Sc. Computer Science

Year	Total No. of Students	No. of Students for Remedial	No. of Students Passed	Progression Percentage
2023-2024 (Odd)	12	3	3	100
2023-2024 (Even)	12	3	3	100



HEAD OF THE DEPARTMENT
DEPARTMENT OF COMPUTER ICHENCE
HOLY CROSS COLLEGE (AUTUNOMOUS)
NAGERCOIL

## Holy Cross College (Autonomous), Nagercoil

## Department of English (Aided)

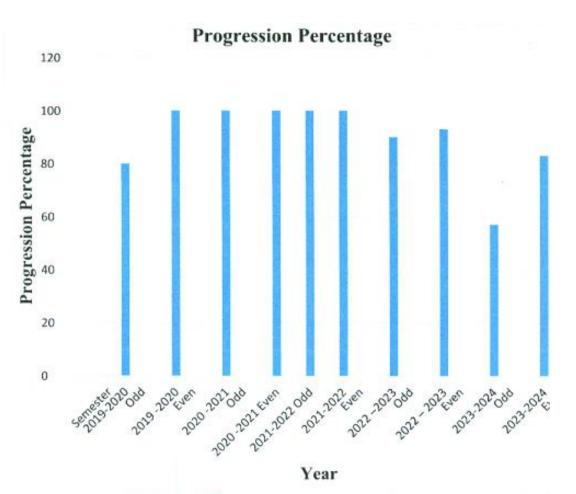
## Progression Analysis for B.A English (Aided)

Semester	Total no. of	No. of Slow	No. passed	of Pass
	Students	Learners		2200 101
2019-2020	177	70	56	80
ODD				
2019 -2020	177	74	74	100
Even				
2020 -2021	178	20	20	100
Odd				
2020 -2021	181	19	19	100
Even				
2021-202	183	10	10	100
Odd				
2021-2022	181	155	155	100
Even				
2022 -2023	179	116	104	90
Odd		13 =		
2022 - 2023	179	85	79	93
		1		
Even			-	-
2023-2024	192	72	41	57
Odd		1		
2023-2024	192 ~	128	106	83
Even		1.8		

DE MEM GENCE MA, M.P.M. PA.D.
MEAD OF THE DEPARTMENT
PG & RESEARCH DAP"

# **Progress Chart**

Department of English (Aided)

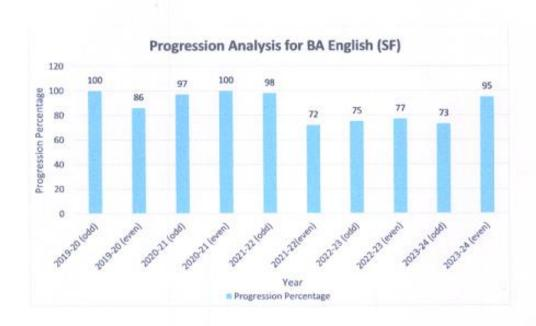


Dr. ALBY GRACE, M.A., M.Phil., Ph.D.
HEAD OF THE DEPARTMENT
PG & RESEARCH DEPT. OF ENGLISH
HOLY CROSS COLLEGE (AUTONOMOUS)
NAGERCO!L - 629 004

## Holy Cross College (Autonomous) Nagercoil Department of English (SF)

## Progression Analysis for BA English (SF)

Year	Total no. of students	No.of students for remedial	No. of students passed	Progression Percentage
2019-20 (odd)	249	102	102	100
2019-20 (even)	249	102	88	86
2020-21 (odd)	242	160	155	97
2020-21 (even)	242	160	160	100
2021-22 (odd)	222	115	113	98
2021-22 (even)	222	115	83	72
2022-23 (odd)	195	77	58	75
2022-23 (even)	195	77	59	77
2023-24 (odd)	130	97	71	73
2023-24 (even)	130	97	92	95



Nagercoil - 529 004.

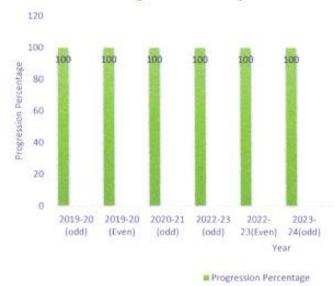
## Holy Cross College, (Autonomous), Nagercoil

## Department of Tamil S.F

## Progression Analysis for B.A Tamil S.F

Year	Total no. of students	No. of students for remedial	No. of students passed	Progression Percentage
2019-20 (odd)	74	63	63	100
2019-20 (Even)	69	53	53	100
2020-21 (odd)	64	20	20	100
2022-23 (odd)	24	16	16	100
2022-23(Even)	24	8	8	100
2023-24(odd)	7	5	5	100

## Progression Analysis for B.A. Tamil S.F.



Department of Tamil (S.F.)
Holy Cross College (Autonomous)
Nagercoll - 629 004.

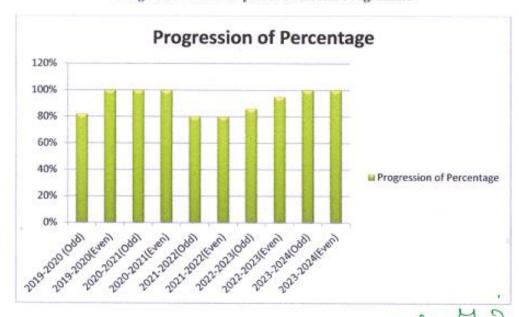
## Holy Cross College (Autonomous), Nagercoil

## Department of Historty

## Progression and Analysis of Remedial Programme for B.A History

Year	Total No.of students	No of students for Remedial	No of students passed	Progression of Percentage
2019-2020 (Odd)	74	74	61	82%
2019-2020(Even)	74	74	74	100%
2020-2021(Odd)	111	111	111	100%
2020-2021(Even)	111	111	111	100%
2021-2022(Odd)	103	103	82	80%
2021-2022(Even)	103	55	41	80%
2022-2023(Odd)	69	44	38	86%
2022-2023(Even)	69	44	42	95%
2023-2024(Odd)	63	41	41	100%
2023-2024(Even)	63	41	41	100%

## Progression and Analysis of Remedial Programme



Dr. I. JALAJA KUMARI Assistant Professor & Head Department of History Holy Cross College (Autonomous) Nagercoil - 629004

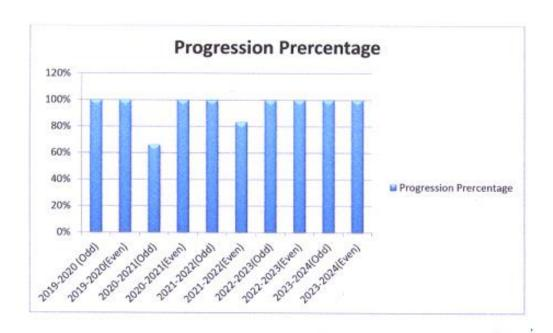
## Holy Cross College (Autonomous), Nagercoil

## Department of Historty

## Progression and Analysis of Remedial Programme for M.A History

Year	Total No.of students	No of students \ Remedial	No of students passed	Progression of Percentage
2019-2020 (Odd)	11	11	6	100%
2019-2020(Even)	11	11	11	100%
2020-2021(Odd)	12	12	8	66%
2020-2021(Even)	21	11	11	100%
2021-2022(Odd)	24	24	24	100%
2021-2022(Even)	24	12	10	83%
2022-2023(Odd)	32	23	23	100%
2022-2023(Even)	32	23	23	100%
2023-2024(Odd)	27	20	20	100%
2023-2024(Even)	27	13	13	100%

## Progression and Analysis of Remedial Programme



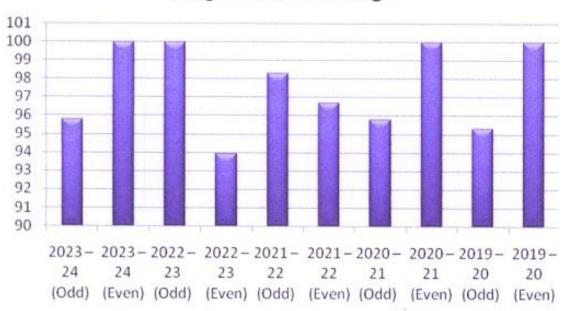
Dr. I. JALAJA KUMARI Assistant Professor & Head Department of History Holy Cross College (Autonomous) Nagercoil - 629004

## DEPARTMENT OF ECONOMICS

## Progression Analysis for B.A Economics

Year	Total No.of Students	No.of students for remedial	No.of students passed	Progression Percentage
2023 – 24 (Odd)	48	24	23	95.8
2023 – 24 (Even)	48	24	24	100
2022 – 23 (Odd)	67	49	49	100
2022 – 23 (Even)	67	49	46	93.9
2021 – 22 (Odd)	84	60	59	98.3
2021 – 22 (Even)	84	60	58	96.7
2020 - 21 (Odd)	86	48	46	95.8
2020 – 21 (Even)	86	48	48	100.0
2019 – 20 (Odd)	85	64	61	95.3
2019 – 20 (Even)	85	64	64	100.0

# **Progression Percentage**



Dr.S.Jeni Sanjana
Head of the Department
Department of Economics
Holy Cross College (Autonomous)
Nagercoil.

## Department of Commerce (Aided)

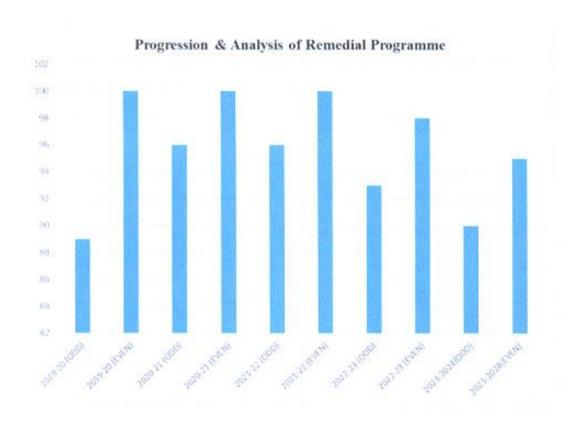
## 2019 -2024

## Progression and Analysis of Remedial Programme

Year	Total No. of Students	No of students for Remedial	No of students passed	Progression
2019-20 (ODD)	190	19	17	89
2019-20 (EVEN)	189	19	19	100
2020-21 (ODD)	191	28	27	96
2020-21 (EVEN)	191	28	28	100
2021-22 (ODD)	192	27	26	96
2021-22 (EVEN)	190	27	27	100
2022-23 (ODD)	192	58	54	93
2022-23 (EVEN)	191	58	57	98
2023-2024 (ODD)	198	65	60	90
2023-2024 (EVEN)	197	60	57	95

HY

Dr.S.MARY PEARLY SUMATHI, VICIN 851 MPH, Ph.D.
HEAD OF THE DEFARTMENT
PG AND RESEARCH DEPARTMENT OF COMMERCE
HOLY CROSS COLLEGE (AUTONOMOUS)
NAGERCOIL - 629 004



Dr.S.MARY PEARLY SUMATHI, MICH SECHPHILPHIL
HEAD OF THE DEPARTMENT
PG AND RESEARCH DEPARTMENT OF COMMERCE
HOLY CROSS COLLEGE (AUTONOMOUS)
NAGERCOIL - 629 604

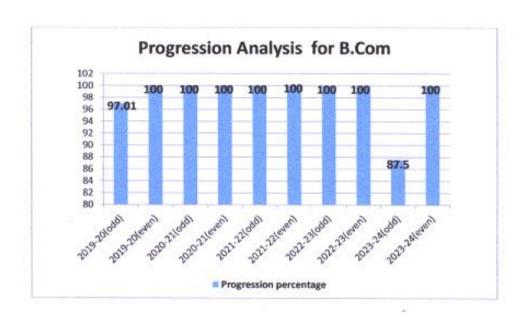


## HOLY CROSS COLLEGE (AUTONOMOUS), NAGERCOIL

Department of Commerce SF 1

Progression Analysis for B.Com

Year	Total no. of students	No. of students for remedial	No. of students passed	Progression percentage
2019-20(odd)	201	67	65	97.01
2019-20(even)	201	67	67	100
2020-21(odd)	263	74	74	100
2020-21(even)	263	74	74	100
2021-22(odd)	173	89	89	100
2021-22(even)	173	89	89	100
2022-23(odd)	152	68	68	100
2022-23(even)	152	68	68	100
2023-24(odd)	98	56	49	87.5
2023-24(even)	98	62	62	100



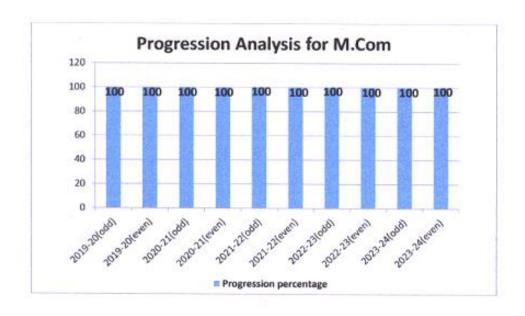
Dr. R. Evalin Latha, M.Com., M.Phil., Ph.D. Head of the Department of Commerce (SF-1) Holy Cross College (Autonomous) Nagercoil - 629 004

#### HOLY CROSS COLLEGE (AUTONOMOUS), NAGERCOIL

#### Department of Commerce SF 1

#### Progression Analysis for M.Com

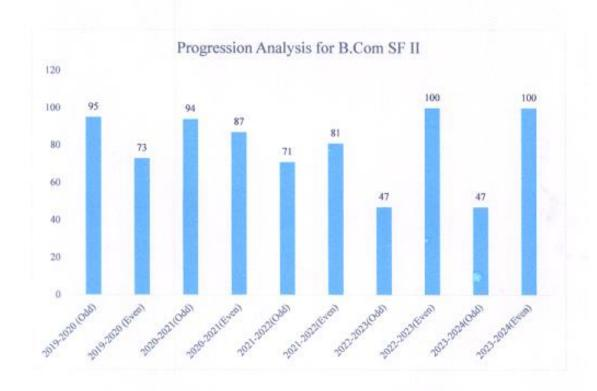
Year	Total no. of students	No. of students for remedial	No. of students passed	Progression percentage
2019-20(odd)	56	5	5	100
2019-20(even)	56	5	5	100
2020-21(odd)	56	19	19	100
2020-21(even)	56	19	19	100
2021-22(odd)	51	15	15	100
2021-22(even)	51	15	15	100
2022-23(odd)	62	18	18	100
2022-23(even)	62	18	18	100
2023-24(odd)	63	23	23	100
2023-24(even)	63	13	13	100



Dr. R. Evalin Latha, M.Com., M.Phil., Ph.O. Head of the Department of Commerce (SF-1) Holy Cross College (Autonomous) Nagercoil - 629 004

Department of Commerce SF II Progression Analysis for B. Com SF II

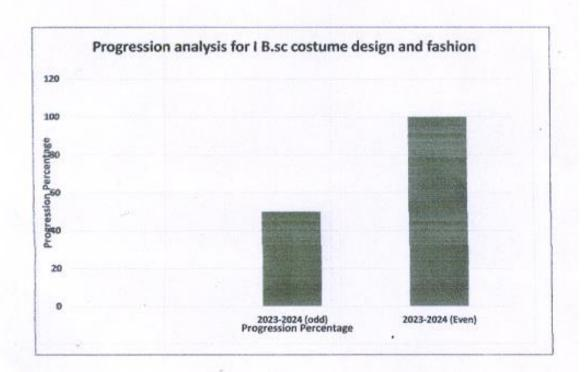
Year	Total No. of Students	No. of Students for Remedial	No. of Students Passed	Percentage
2019-2020 (Odd)	142	38	36	95
2019-2020 (Even)	142	49	36	73
2020-2021(Odd)	150	34	32	94
2020-2021(Even)	150	55	48	87
2021-2022(Odd)	164	38	27	71
2021-2022(Even)	164	32	26	81
2022-2023(Odd)	167	47	22	47
2022-2023(Even)	167	29	29	100
2023-2024(Odd)	167	62	29	47
2023-2024(Even)	167	37	37	100



Dr. M. GNANA MUHILA
troad & Assistant Professor
Department Of Commerce (SFI
Holy Cross College (Autonomous)
Mayerceit - 625 604

# HOLYCROSS COLLEGE (AUTONOMUS), NAGERCOIL DEPARTMENT OF COSTUME DESIGN AND FASHION PROGRESSION ANALYSIS FOR I B.sc COSTUME DESIGN AND FASHION

Year	Total No. of Students	No. of Students for Remedial	No.of students passed	Progression Percentage
2023-2024 (odd)	16	8	4	50
	16	8	8	100



HEAD OF THE DEPARTMENT
DEPARTMENT OF COSTUNE DESIGN'S
FASHION (S.F.)
PACTICOL - 120 004